

calbudgetcenter.org

A Brief Overview of the Economic Inequity of COVID-19 in California

ESI HUTCHFUL, POLICY ANALYST

CALIFORNIA WELFARE DIRECTORS ASSOCIATION ANNUAL

CONFERENCE

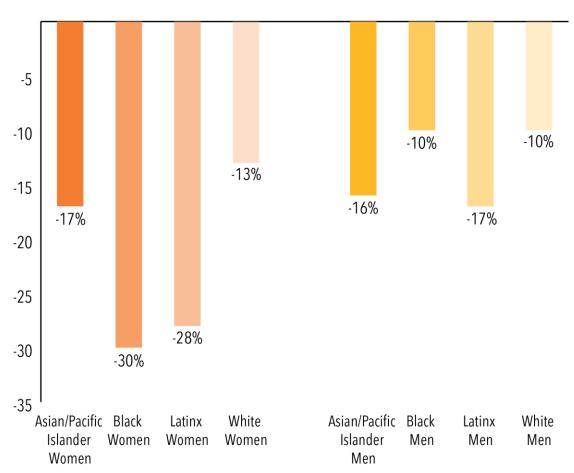
October 7, 2020

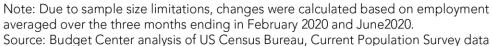
@esi hutchful

@CalBudgetCenter

Employment for Black and Latinx Women and Asian/Pacific Islanders Fell Sharply Due to the COVID-19 Recession

Percent Change in the Number of People Age 16+ Who Were Working, February to June 2020

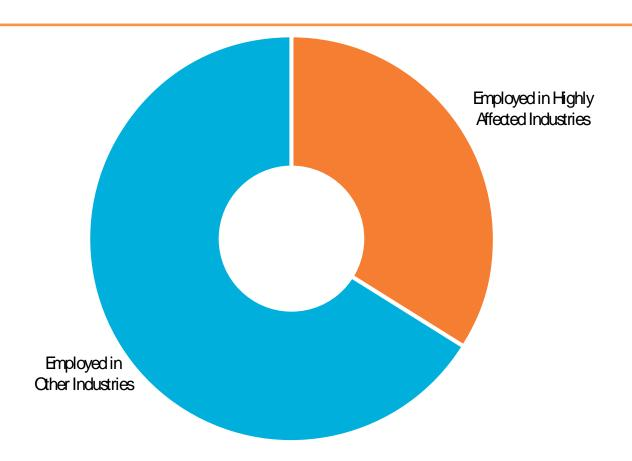






1 in 3 Undocumented Workers in California Is Employed in an Industry Highly Affected by the COVID-19 Economic Shutdown

Estimated Share of Undocumented Workers, 2018




Note: Highly affected industries are defined as industries directly disrupted by business closures and reduced demand due to COVID-19 public health stay-at-home orders, such as retail, restaurants, travel and tourism, arts and entertainment, personal services, and landscaping and building services.

Source: Budget Center analysis of US Census Bureau, American Community Survey public-use microdata downloaded from IPUMS USA (University of Minnesota, www.ipums.org), with immigration status imputed using methods developed for the California Poverty Measure, a joint project of the Public Policy Institute of California and the Stanford Center on Poverty and Inequality



Before COVID-19, More Than 1 in 6 Californians Lived in Poverty Under the Supplemental Poverty Measure (SPM)

State Poverty Rate Under the SPM, 2017-2019 = 17.2%







1107 9th Street, Suite 310

Sacramento, California 95814

916.444.0500

@CalBudgetCenter

ehutchful@calbudgetcenter.org

@esi_hutchful

calbudgetcenter.org