FISCAL ESSENTIALS 102



- STACEY SANDOVAL FRESNO COUNTY
- CHERLYN DAVIS SACRAMENTO COUNTY
- MARIA LUCIA GONZALES SACRAMENTO COUNTY



- Claims
 - Assistance CA 800
 - Administration CEC
- Claiming Regulations
- Allocated vs. Direct Charged
- Time Studies
- Case Counts
- Overspending Program Allocations





A DIRECTOR'S PERSPECTIVE





FISCAL REGULATIONS

SOCIAL SERVICES FINANCING IS GOVERNED BY MANY AGENCIES AND REGULATIONS:


- COUNTY WELFARE DEPARTMENT (CWD) COST ALLOCATION PLAN
- 2 CFR 225 "COST PRINCIPLES FOR STATE,
 LOCAL & INDIAN TRIBAL GOVERNMENTS"
- COUNTY FISCAL LETTERS (CFLS) AND ALL COUNTY LETTERS (ACLS)
- COWCAP COUNTY-WIDE COST ALLOCATION PLAN

CWD COST ALLOCATION PLAN

WHAT IS A COST ALLOCATION PLAN (CAP)?

WHY IS THE COST ALLOCATION PLAN NECESSARY?

HOW IS THE COST ALLOCATION PLAN APPLIED?



2 CFR 225

THE FEDERAL PROVISIONS THAT OUTLINE PRINCIPLES IN DETERMINING ALLOWABLE COSTS FOR FEDERAL AWARDS

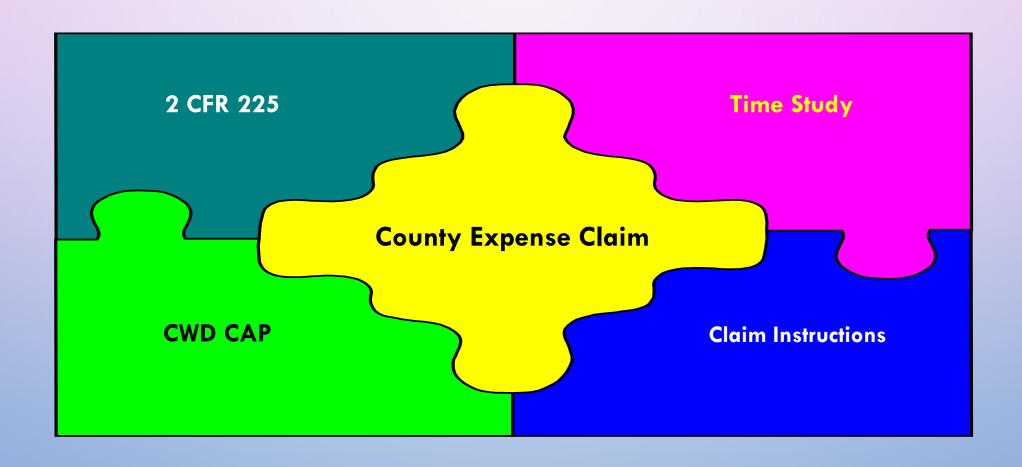
COSTS REQUIRED TO OPERATE A PROGRAM SUCH AS PERSONNEL COSTS,
 GOODS AND SERVICES, EQUIPMENT, TRAINING, TRAVEL, ETC.

COSTS MUST BE REASONABLE, FAIR, EQUITABLE, AND CONSISTENT – WE MUST

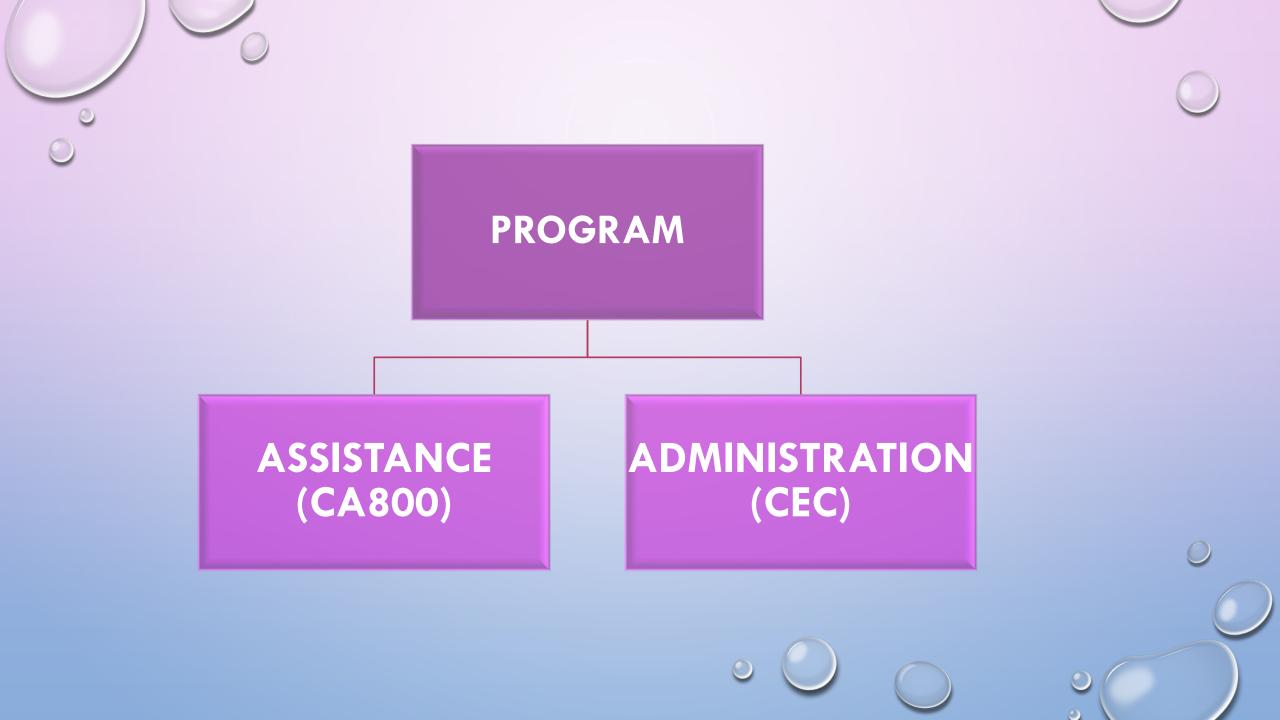
TREAT LIKE COSTS ALIKE



FISCAL REGULATIONS







Assistance

- CALWORKS ASSISTANCE COSTS ARE CONSIDERED ENTITLEMENT PROGRAMS (UNCAPPED), NOT ALLOCATED TO COUNTIES, AND ARE NOW REALIGNED.
- FOSTER CARE AND ADOPTIONS ASSISTANCE PROGRAMS ARE FUNDED WITH FEDERAL FUNDS, REALIGNMENT, AND COUNTY GENERAL FUNDS.
- IHSS IS FUNDED THROUGH TITLE XIX AND MOVED TO THE NEW MOE
 MODEL, MAKING THE STATE SHARE VARY.





ASSISTANCE CLAIMS

- THE CA800 IS AN EXCEL WORKBOOK CREATED BY THE CALIFORNIA DEPARTMENT OF SOCIAL SERVICES (CDSS) AND IS THE MECHANISM USED BY COUNTIES TO OBTAIN FEDERAL AND STATE REIMBURSEMENT FOR THE ASSISTANCE EXPENDITURES.
- PAYMENTS ARE MADE THROUGH THE CONSORTIUM SYSTEMS (CALSAWS & CALWIN).
- CASH ASSISTANCE PAYMENTS AND FOSTER CARE PLACEMENT COSTS ARE INCLUDED ON THE CA800.
- IHSS PAYMENTS ARE MADE THROUGH CMIPS II AND THE STATE INVOICES THE COUNTY FOR THEIR SHARE OF COST.

Administration

- COUNTIES ARE PROVIDED ALLOCATIONS FOR CAPPED STATE FUNDING STREAMS TO ADMINISTER THE PROGRAMS.
 - IN MOST CASES, THE FEDERAL FUNDS ARE UNCAPPED.
- ALLOCATIONS ARE NOT CONTROLLED AT THE DETAIL LEVEL.
- ALLOCATIONS ARE ONLY GOOD FOR ONE FISCAL YEAR! USE IT OR LOSE IT.



CEC PURPOSE - ADMINISTRATION

- THE COUNTY EXPENSE CLAIM (CEC) IS AN AUTOMATED SYSTEM THAT WAS CREATED BY THE CALIFORNIA DEPARTMENT OF SOCIAL SERVICES (CDSS).
- ONLY ADMINISTRATIVE COSTS AND MANDATED CLIENT SERVICES ARE PROCESSED THROUGH THE CEC.
- THE CEC IS THE MECHANISM USED BY COUNTIES TO OBTAIN FEDERAL AND STATE REIMBURSEMENT FOR THE SOCIAL SERVICES PROGRAMS ADMINISTERED BY CWD.



CEC PURPOSE

- ADMINISTRATIVE COSTS
 - SALARY AND BENEFITS
 - FACILITY COSTS (LEASES, UTILITIES, BUILDING IMPROVEMENTS)
 - TRAVEL
 - TRAINING COSTS
 - EQUIPMENT
 - OTHER OPERATING
- MANDATED CLIENT SERVICES
 - CONTRACTS
 - CHILD CARE
 - SUPPORTIVE SERVICES



KEY COMPONENTS FOR COMPLETING THE CEC

TIME STUDY DATA

CASE COUNT DATA

• EXPENDITURE DATA





- MOST COUNTY EXPENDITURES ARE ALLOCATED WITHIN THE CEC.
- ALLOCATED COSTS INCLUDE:
 - SALARY & BENEFITS
 - OTHER OPERATING COSTS
 - FACILITIES, EDP, AND SDD COSTS
- FEDERAL AND STATE GUIDELINES REQUIRE EQUITABLE DISTRIBUTION OF COSTS AMONG ALL PROGRAMS WHEN COSTS CANNOT REASONABLY BE CHARGED TO A SPECIFIC PROGRAM.



HOW ARE COSTS ALLOCATED WITHIN THE CEC?

- TIME STUDIES
- CASE COUNTS



HOW DO YOU PROGRAM MANAGERS GET INVOLVED? A DIRECTOR'S PERSPECTIVE

HOW IS THE TIME STUDY DATA USED WITHIN THE CEC?

3 DIFFERENT TIME STUDY RATIOS:

CASEWORK RATIO

 THIS RATIO IS USED TO ALLOCATE GENERIC COSTS TO ONE OF THE FOLLOWING FOUR CEC FUNCTIONS: SOCIAL SERVICES, CALWORKS, OTHER PUBLIC WELFARE, AND CHILD CARE.

PROGRAM RATIO

• THIS RATIO IS USED TO ALLOCATE ALL OTHER COST POOLS, WHERE APPLICABLE, TO THE PROGRAM LEVEL.

SALARY POOL PROGRAM RATIO

• THIS RATIO IS USED TO ALLOCATE CASEWORKER SALARY AND BENEFITS COSTS WITHIN THE CEC FUNCTIONS TO THE PROGRAM LEVEL.

• THE CASEWORK RATIO IS CALCULATED BY DIVIDING THE CASEWORK HOURS OF EACH FUNCTION BY THE TOTAL CASEWORK HOURS.

Function	Total Casework Hours	Casework Ratio
Social Services	150,000.0	0.348837
CalWORKs	90,000.0	0.209302
Other Public Welare	180,000.0	0.418605
Child Care	10,000.0	0.023256
Total	430,000.0	1.000000



- THE CASEWORK RATIO IS APPLIED TO GENERIC COSTS TO DETERMINE THE FUNCTION COSTS.
- GENERIC OPERATING COSTS FOR THE QUARTER WERE \$10,000,000. THESE COSTS ARE ALLOCATED TO THE FUNCTION BASED ON THE CASEWORK RATIO:

Function	Total Casework Hours	Casework Ratio	Generic Operating Costs
Social Services	150,000.0	0.348837	\$ 3,488,372
CalWORKs	90,000.0	0.209302	\$ 2,093,023
Other Public Welare	180,000.0	0.418605	\$ 4,186,047
Child Care	10,000.0	0.023256	\$ 232,558
Total	430,000.0	1.000000	\$10,000,000

• IF THE HOURS FOR CALWORKS ARE REDUCED BY 20,000, EITHER BY A REDUCTION IN FTE'S OR A CHANGE IN TIME STUDY PRACTICE, THE RESULT IS:

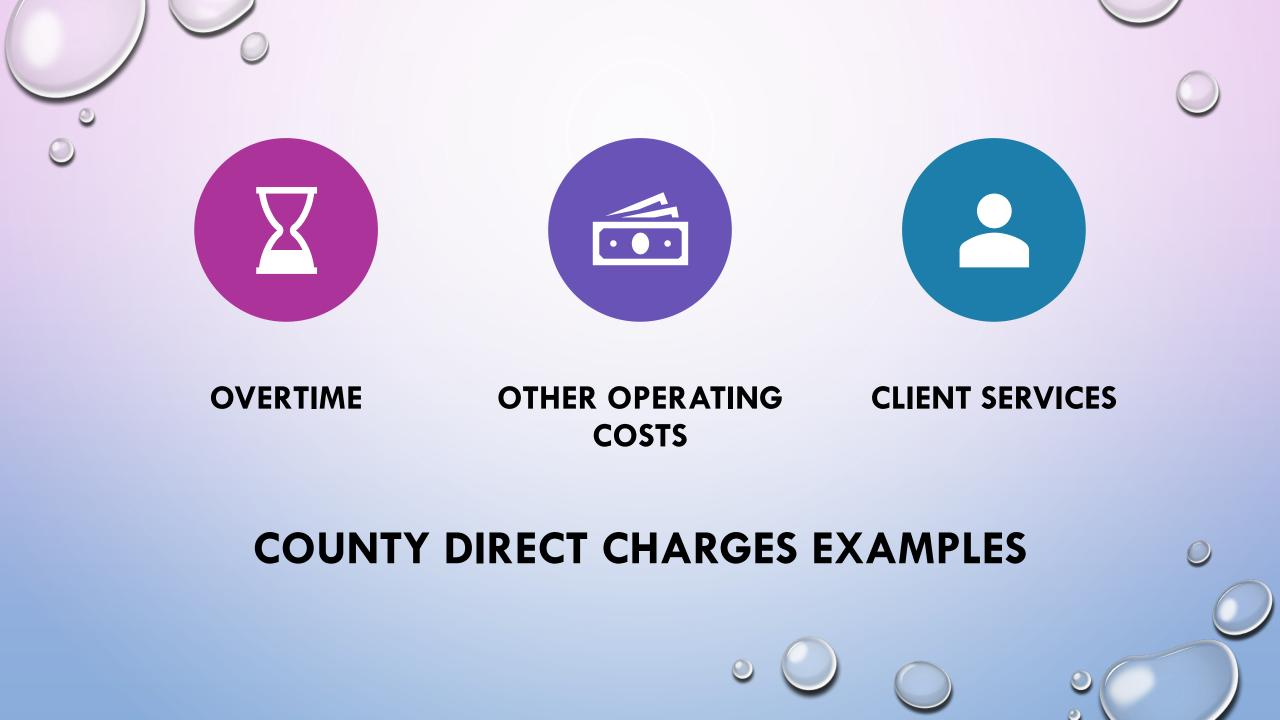


Function	Total Casework Hours	l Casework		Casework Ratio	
Social Services	150,000.0	0.348837	150,000.0	0.365854	
CalWORKs	90,000.0	0.209302	70,000.0	0.170732	
Other Public Welare	180,000.0	0.418605	180,000.0	0.439024	
Child Care	10,000.0	0.023256	10,000.0	0.024390	
Total	430,000.0	1.000000	410,000.0	1.000000	

• THE ALLOCATION OF THE \$10,000,000 CHANGES. CALWORKS RECEIVED A REDUCED AMOUNT; HOWEVER, ALL OTHER FUNCTIONS INCREASE.




Function	Total Casework Hours	Casework Ratio	Generic Operating Costs	Total Casework Hours	Casework Ratio	Ор	Generic erating Costs	Diffence
Social Services	150,000.0	0.348837	\$ 3,488,372	150,000.0	0.365854	\$	3,658,537	\$ 170,164
CalWORKs	90,000.0	0.209302	\$ 2,093,023	70,000.0	0.170732	\$	1,707,317	\$ (385,706)
Other Public Welare	180,000.0	0.418605	\$ 4,186,047	180,000.0	0.439024	\$	4,390,244	\$ 204,197
Child Care	10,000.0	0.023256	\$ 232,558	10,000.0	0.024390	\$	243,902	\$ 11,344
Total	430,000.0	1.000000	\$10,000,000	410,000.0	1.000000	\$	10,000,000	\$





- SHARING RATIOS RELATES TO THE PERCENT OF COST
 REIMBURSEMENT THAT EACH ENTITY (FEDERAL, STATE, HEALTH,
 OR COUNTY) WILL CONTRIBUTE TOWARD EXPENDITURES FOR
 PROGRAMS.
- EACH PROGRAM CODE WITHIN THE CEC HAS A SHARING RATIO.



SHARING RATIO EXAMPLE

- THE SHARING RATIOS FOR PC 343 (NON-ASSISTED CALFRESH ELIGIBILITY) IS AS FOLLOWS:
 - FEDERAL 50%
 - STATE 35%
 - **COUNTY 15%**

 ALL COSTS ALLOCATED OR DIRECT CHARGED TO PC 343 WILL BE REIMBURSED USING THESE RATIOS.





CEC LEDGERS

- THE LEDGER PAGES WITHIN THE CEC ARE USED TO TRACK ALLOCATIONS THAT THE COUNTY AGENCY RECEIVES TO OPERATE THE WELFARE PROGRAMS.
- THE PURPOSE OF THE LEDGERS IS TO TRACK EXPENDITURES AGAINST ALLOCATIONS.
- EXPENDITURES IN EXCESS OF THE PROGRAM'S ALLOCATION WILL BE SHIFTED TO COUNTY ONLY FUNDS WITHIN THE CEC USING A STATE USE ONLY (SUO) CODE.



LEDGER EXAMPLE

- ALL CALFRESH PROGRAM CODES, INCLUDING PC 343, ARE TRACKED ON CEC LEDGER 017.
 - IN EXAMPLE, LEDGER 017 DISPLAYS TOTAL EXPENDITURES BY PROGRAM CODE AND SHARING RATIO.

Ledger 017

Program Code	Total Expenditures	Federal State		Federal State C		County
PC 211	1,024,710	512,354	358,649	153,707		
PC 268	123,938	61,969	43,378	18,591		
PC 343	69,850,421	34,925,210	24,447,647	10,477,564		
PC 347	1,013,736	506,867	354,808	152,061		
Total	72,012,805	36,006,400	25,204,482	10,801,923		

• ASSUMING THE STATE ALLOCATION FOR CALFRESH IS \$20 MILLION, THE COUNTY EXCEEDED THEIR ALLOCATION BY \$5,204,482.

LEDGER EXAMPLE

• THEREFORE, THE STATE EXPENDITURES OVER THE ALLOCATION (\$5,204,482) WILL BE SHIFTED TO COUNTY ONLY FUNDS USING SUO 284:

Ledger 017					
Program Code	Total Expenditurees	Federal	State	County	
PC 211	1,024,710	512,354	358,649	153,707	
PC 268	123,938	61,969	43,378	18,591	
PC 343	69,850,421	34,925,210	24,447,647	10,477,564	
PC 347	1,013,736	506,867	354,808	152,061	
SUO 284			(5,204,482)	5,204,482	
Total	72,012,805	36,006,400	20,000,000	16,006,405	

OPPORTUNITIES WITHIN THE CEC

- ACCESS TO OPEN-ENDED FEDERAL FUNDING
 - HEALTH-RELATED TITLE XIX FOR CSBG, IHSS, CWS
 - TITLE IV-E FOR CWS, FC
 - EXAMPLES: PUBLIC HEALTH NURSES AND/OR MENTAL HEALTH CLINICIANS IN ADULT/CHILDREN'S SERVICES
- INTERNAL BRAIDING
 - LINKAGES SUPPORTED BY CWS AND/OR CALWORKS

BRAIDED AND LEVERAGING FUNDING

- PARTNERSHIP TO COMBINE RESOURCES WITH OTHER ENTITIES
 - "LOCAL MATCH" TO ACCESS FEDERAL/STATE PROGRAM FUNDS
 - PROVIDE A SPECIFIC SERVICE OR SERVE A SPECIFIC CUSTOMER
 POPULATION

FEDERAL FUNDING MATRIX- ALLOWABLE USAGE OF LOCAL MATCH FUNDS








ROLE OF THE MANAGERS


- UNDERSTAND THE "BIG PICTURE"
- MANAGE TIME STUDIES
- MANAGE STAFFING LEVELS
- MONITOR CONTRACTS FOR PROGRAM OUTCOMES AND TIMELY EXPENDITURES
- SEEK OUT GRANT OPPORTUNITIES
- LOOK FOR EFFICIENCIES
- ASK QUESTIONS
- BE GOOD STEWARDS OF TAXPAYER DOLLARS

QUESTIONS?





CONTACT INFORMATION



- CHERLYN DAVIS DAVISCHE@SACCOUNTY.NET
- STACEY SANDOVAL STSANDOVAL@FRESNOCOUNTYCA.GOV
- MARIA LUCIA GONZALES GONZALESM@SACCOUNTY.NET

